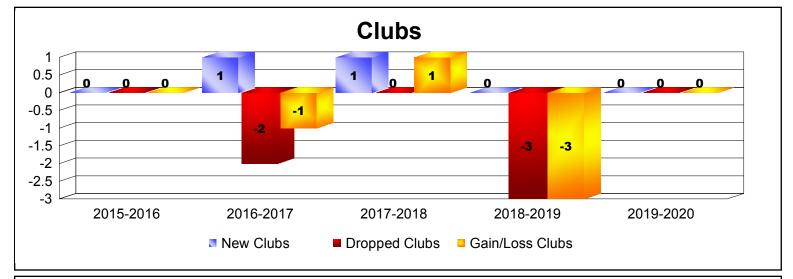
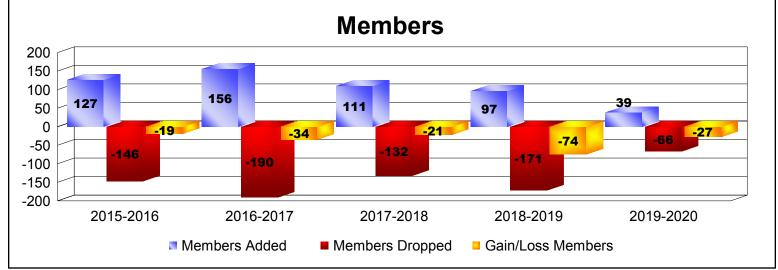
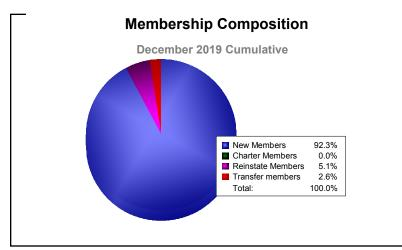
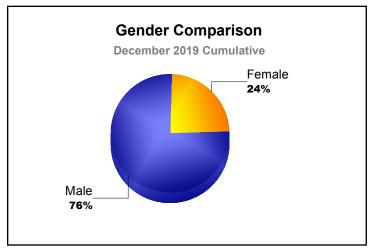
District 26 M3 As of December 2019 Cumulative

Year	New Clubs	Dropped Clubs	Gain/ Loss Clubs	New Members	Charter Members	Reinstate Members	Transfer Members	Total Member Added	Total Members Dropped	Gain/ Loss Members
2015-2016	0	0	0	113	2	7	5	127	-146	-19
2016-2017	1	-2	-1	108	28	10	10	156	-190	-34
2017-2018	1	0	1	76	25	5	5	111	-132	-21
2018-2019	0	-3	-3	79	4	8	6	97	-171	-74
2019-2020	0	0	0	36	0	2	1	39	-66	-27
Average	0	-1	-1	82	12	6	5	106	-141	-35









MBR0065 Page 1 of 1 1/6/2020 4:33:54AM